


"Deep Underground Tunneling: A New Challenge in Manned Hyperbaric Productivity"

Dave Kenyon Principal Engineer <u>Hamilton Research, Ltd.</u>

Lambertsen Lecture

UHMS Symposium 13 June 2013 Orlando, FL



Thanks!

To the following contributors:

Glenn Butler - Life Support Technologies Mark Chipps – Life Support Technologies Bernie Chowdhury – Life Support Technologies Bernie Campoli - for Photos/conversions

Lecture Agenda


- Background and History
- Challenges
- Early Laboratory Experience
- Extending existing Air/O2 tables to 72 psi
- OEA (Oxygen Enhanced Air)
- Trimix decompression tables using OEA during decompression
- Surface decompression techniques
- Repex techniques and nitrox saturation
- Crude neon constant PO2 decompression

The Brooklyn Bridge



Construction started: January 3, 1870; completed 1883

John Augustus Roebling



1806 - 1869

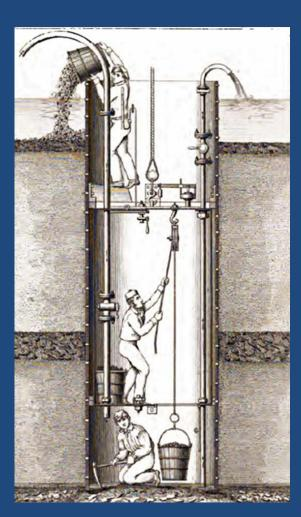
Washington Augustus Roebling

- John A. Roebling's Son; carried on his father work supervising the construction of the Brooklyn Bridge.
- Was debilitated after repeated "Decompression Sickness" events commonly called "Caisson's Disease".
- Washington's wife, Emily Warren Roebling carried on his work while disabled.



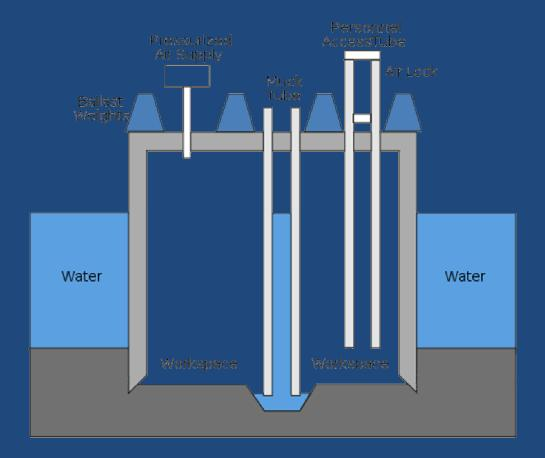
1837 - 1926

Early "Open" Caisson Construction




Jules Triger, dated 1846


Caisson Schematic – "Pneumatic"



Early tunneling through "Muck"




View Showing the Front or Cutting Edges of the Shield





Interior View of Hydraulic Shield and Tunnel

Tunneling is a continuous horizontal Caisson



The Hudson River tunnel; the "Erector" and the hydraulic Shield





Decompressing in a Lincoln Tunnel Chamber circa 1934



Under the East River, NYC

Early Tunneling

- Was muddy, dirty and cold
- Hard work, requiring strong men
- Dangerous, and often loss of life
- In the NY City area, a strong Union
 - -Sand Hog Union; Local 147
 - –Intervention times <240 min for compressed air work

Tunneling has come a long way



Tunnel Boring Machine (TBM) Used for the MTA's "East Side Access Project"

Yucca Mountain TBM

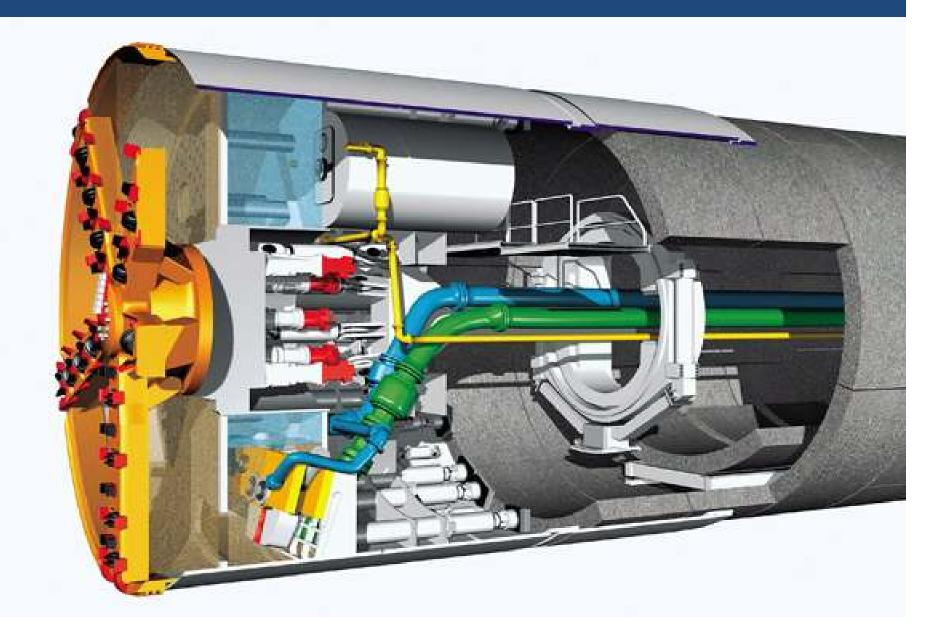


Gotthard Base Tunnel





Why the need for a HBO chamber in a TBM?




Challenges

- Tunneling Projects need to go deeper!
- Air is limited to pressures < approx. 75 psi (150 fsw or 50 msw or 5 bar).
- Mix Gases when going deeper than 75 psi.
- Special breathing equipment needed.
- Possible portable recompression chambers needed for advanced pressure projects.
- Training, training and more training!

Deep Tunneling Project will use technologies from other industries


- Military Diving
- Technical Diving
- Commercial Deep Diving Mixed Gas systems
- Saturation Diving
- Aerospace

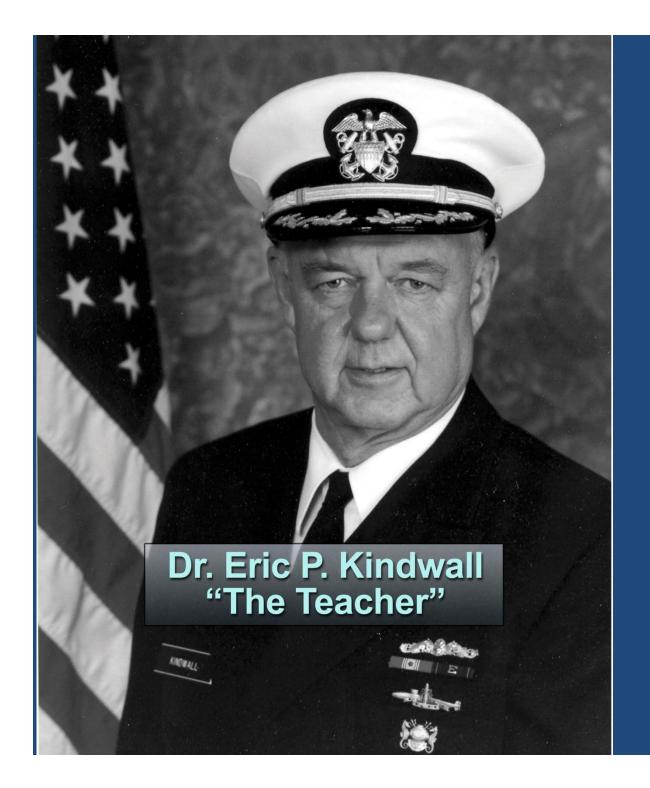



1917 - 2011

Dr. Chris Lambertsen

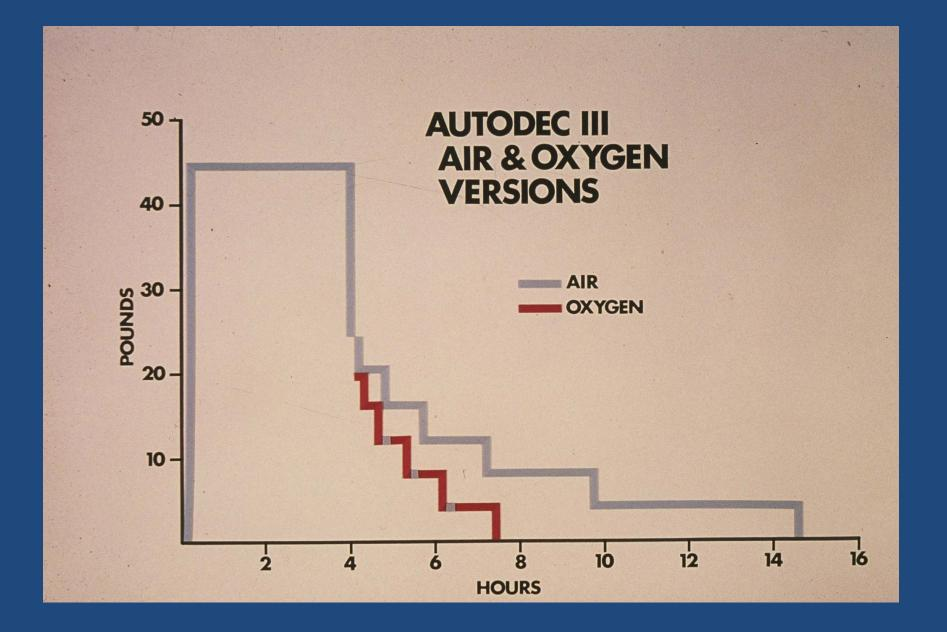
"the father of the Frogmen"



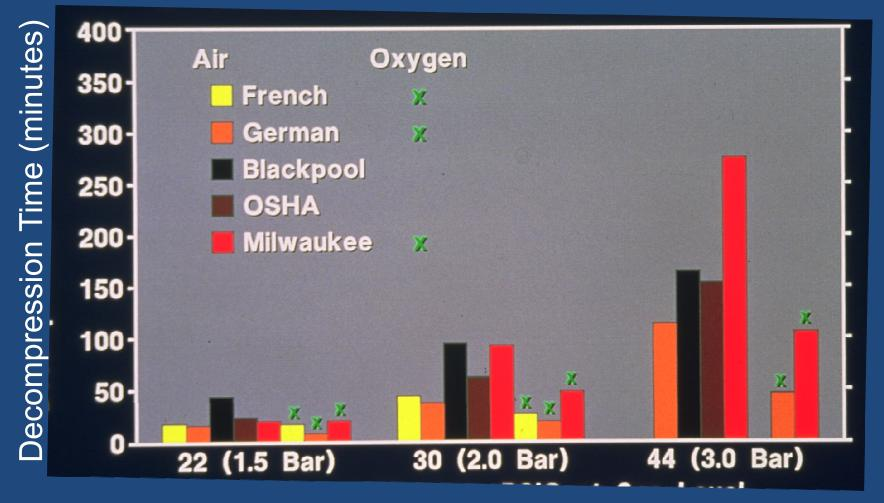





Dr. Eric Kindwall working on the Autodec III decompression tables



Comparison of decompression times for 2 hours of Compressed Air work



Exposure Pressure PSIG at Sea Level




R. W. Hamilton, PhD 1930 - 2011 "Billy Bob" A great scientist and a true friend The "Father" of **Technical Diving**


R.W. Hamilton at work circa 1950




R.W. Hamilton at work circa 2011



1950 >>> 62 years >>> 2011





Still eating that same banana !!

Bill joined the Air Force after receiving his Bachelor's degree '51





Bill joined Ocean Systems Inc. in 1964

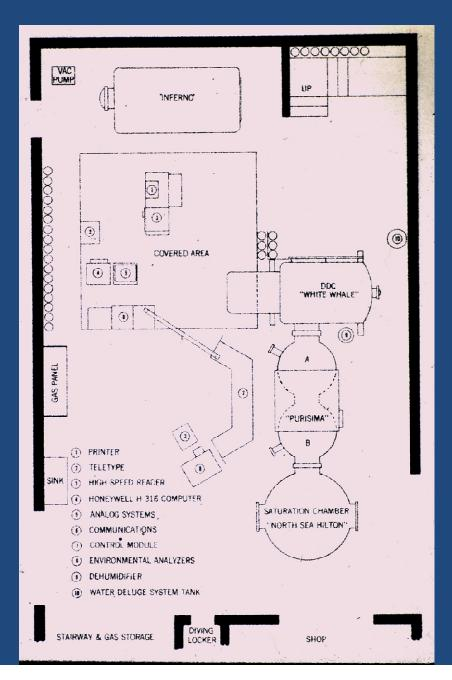


OCEAN SYSTEMS, INC.


AFFILIATE OF UNION CARBIDE CORPORATION AND GENERAL PRECISION EQUIPMENT CORPORATION

Called back into service for the Viet Nam War in 1968 with the Air Force Reserves







Bill returned in 1970 just in time to rebuild the lab now moved to Tarrytown, NY.



Bill Hamilton taking Data




Back view showing Purisima Mated to the old "OSI ADS" DDC "White Whale"



Tank "farm" outside the lab at Tarrytown, NY






Access project


- Saturation at 500 and 600 fsw
- Excursions to 1000 fsw
- Minimal Decompression back to the habitat

Purisima's Control center




Communications Control






Physiology Data Acquisition



Bill taking notes on a

Deep Dive

In one sphere a diver would do an ergometer test.




In the other sphere a diver perform a mechanical dexterity test; moving nuts and bolts from one side to another.



CO2 Scrubber


Manual Dexterity Test



... why would a diver / student

Sign-up as an experimental diver at \$5/hour . . .

????



Purisima as a Research Tool 1969 to 1977

- < 1969 Ocean Systems ADS I
- 1969 to 1970 Linde Division, Tonawanda, NY
- 1970 to 1974 Union Carbide Research Institute, Tarrytown, NY
- 1974 to 1979 Tarrytown Labs, Tarrytown, NY
- 1979 to 1986- IUC (gas storage vessel)
- 1992 Transferred to the Wilson family Estate
- 2011 to now SB Maritime Museum



Purisima at the Santa Barbara Maritime Museum 2012

Purisima as a Research Tool

 Development of very deep "Bounce" Bell diving decompression tables up to 1000 fsw


- OSI Mk VI, Mk VIII and Mark IX (Crude Neon)

- NOAA OPS excursion Tables for Shallow Saturated No-Stop Excursion Decompression Tables
- Saturation Decompression Tables (Air, He and Crude Ne)
- ACCESS: very deep excursions from deep habitats
 - Diver training
 - Equipment evaluation
 - NASA, BuMed, ONR, Air Force special decompression studies (manned and animal)

Neon Performance Series

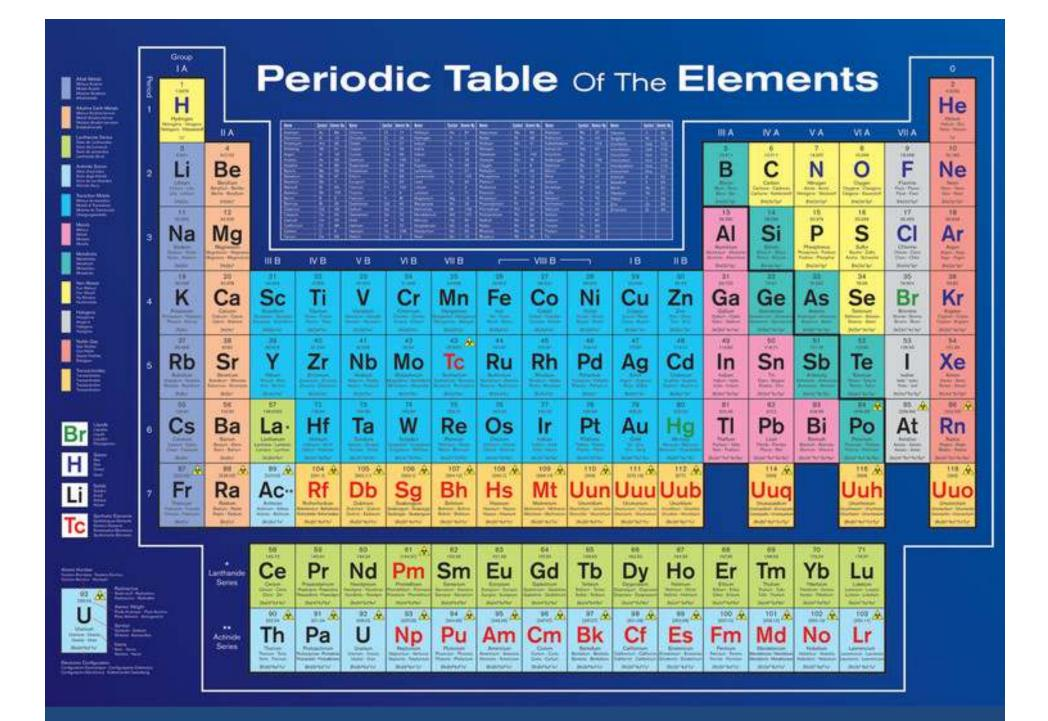


Why Neon?



Interesting Facts about Neon

- 0.0018 percent of Earth's atmosphere is neon.
- Although it is relatively rare on our planet, neon is the forth most abundant element in the universe behind H2, He and O2.
- If you could gather all the neon from the rooms in a typical new home, you would get 10 liters (2 gallons) of neon gas.
- Neon forms in stars with a mass of eight or more Earth suns.
- Neon has no stable compounds.




Neon Properties

- Classification: Neon is a noble gas; non-metal
- Color: colorless
- Atomic weight: 20.180
- State: gas
- Melting point: -248.57 °C, 24.53 K
- Boiling point: -246.0 °C, 27.1 K
- Electrons: 10 Protons: 10 Neutrons 10 Electron shells: 2,8
- Density @ 20°C: 0.0009 g/cm³

Cost of Pure Neon – not practical

- Pure Neon is over 32 times the cost of Helium
- Helium can be found in abundance together with Natural Gas as a by-product of radioactive decay; Neon can only be extracted from the air.
- Each breath of Pure Neon-Oxygen Mixture at 400 fsw (13.1 Atm) is approximately \$20
- Crude Neon is an alternative



Crude Neon Patent # 5,100,446 Union Carbide Mar 1992

 A crude neon production system wherein a small neon-containing stream is taken from a cryogenic air separation plant and processed in a neon column and in a non-cryogenic pressure swing adsorption system to produce crude neon and wherein tail gas from the pressure swing adsorption is recycled back into the air separation plant.

Crude Neon Advantages

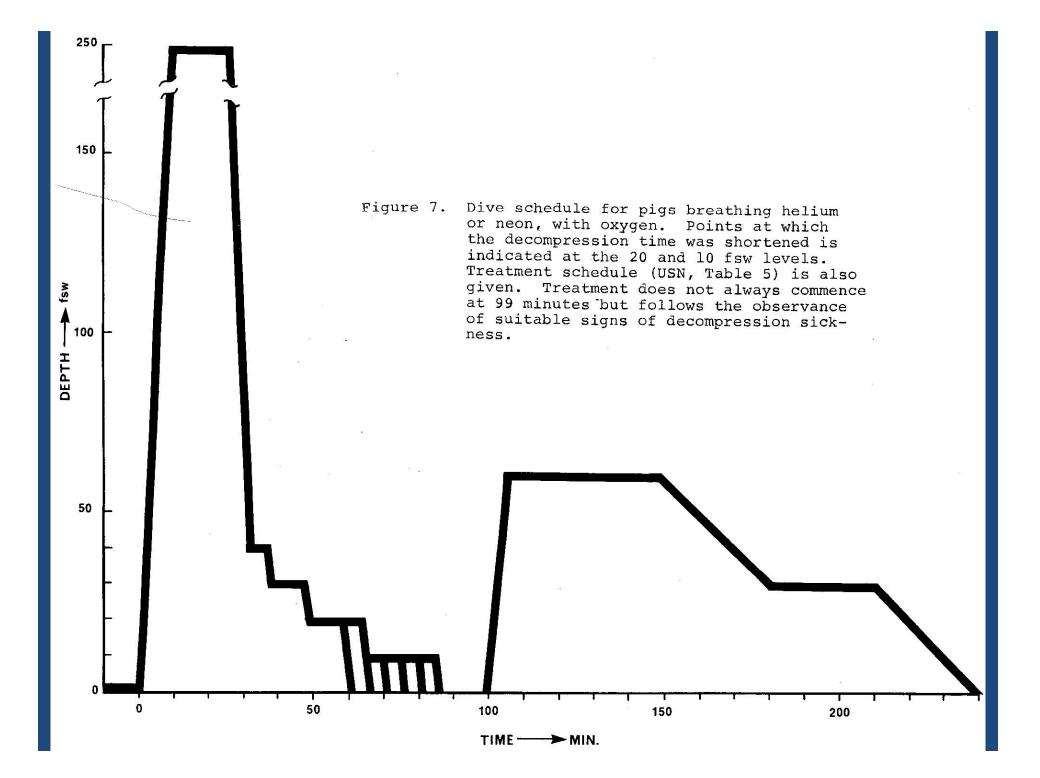
- Costs could be lower than Helium if the patented process was employed at a large commercial scale.
- Warmer for divers immersed in the lock-out gas.
- Speech is more intelligible
 (a "mature" Donald Duck)
- Available world wide at liquefaction plants

Crude Neon

• Neon 50

- 50 to 60% Ne, 20 to 30% N2, Balance He

Neon 75
– 70 to 80% Ne, Balance Helium





	Severi	Summary o Lty Score	f pig De and Tim	lg Decompressions: 1 Time to Recompression			
		Decompression to sea level was begun after					
Subject's Name	Gas	l0 min at 20 fsw	15 min at 20 fsw	at	at		at
l. CASPER	HeO2 NeO2 NeN2 ^{HeO} 2			4/9 4/16		1/60 1/60	1/60
2. HUFF & PUFF	HeO ₂ NeO ₂ NeN ₂ HeO ₂		5/18 3/21	3/34 4/16	2/42 3/30	2/21 2/60 1/60	
3. NAPOLEON	HeO2 NeO2 NeN2HeO2		4/5	3/5	4/5 4/9 3/18	3/30 3/15	2/60
4. LUCY	HeO2 NeO2 NeN2HeO2	3/10.5 3/11 4/5	1/60 2/60 1/60				
5. HITLER	NeO2						1/60

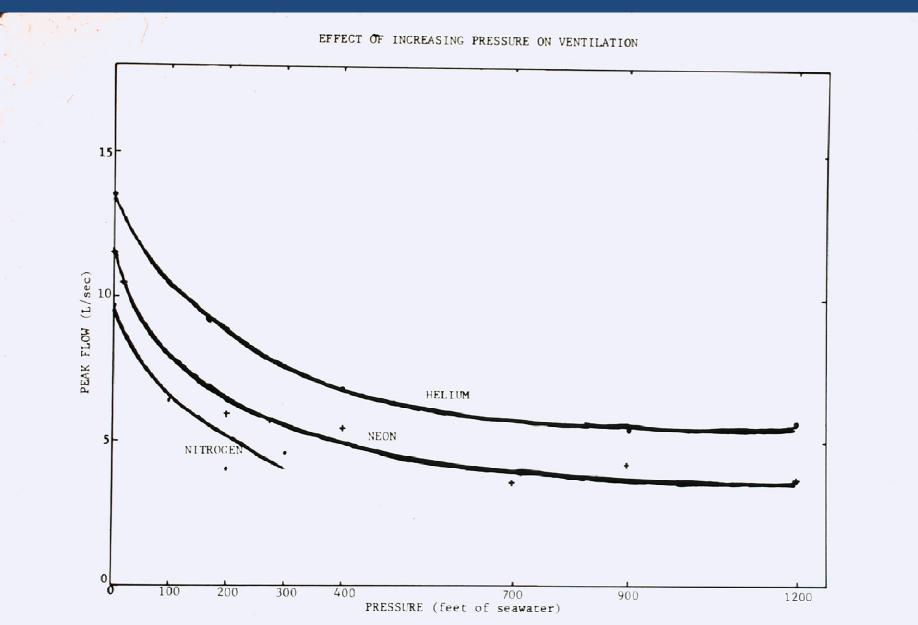
Neon Performance Series

- Manned studies at simulated 300 fsw and 400 fsw on air, but using normoxic O2, actual depth is shallower.
- Evaluate various breathing gases at the bottom:
 - N2 (normoxic)
 - He O2 mix (normoxic)
 - Ne (pure normoxic)
 - Ne 75 (normoxic O2 balance 75% Ne 25% He
 - Nitrous Oxide (laughing Gas)

Neon Performance Series

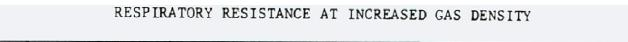
- Manned Dives at 680 fsw on Ne 75 mixtures which was the estimated depth of the open water dives needed off the coast of Africa.
- Manned Dives at deeper depths to look at a practical limit for Neon:
 - Depth of up to 1200 fsw
 - Crude Neon 75
 - Done at the IFEM facility, University of Pennsylvania.

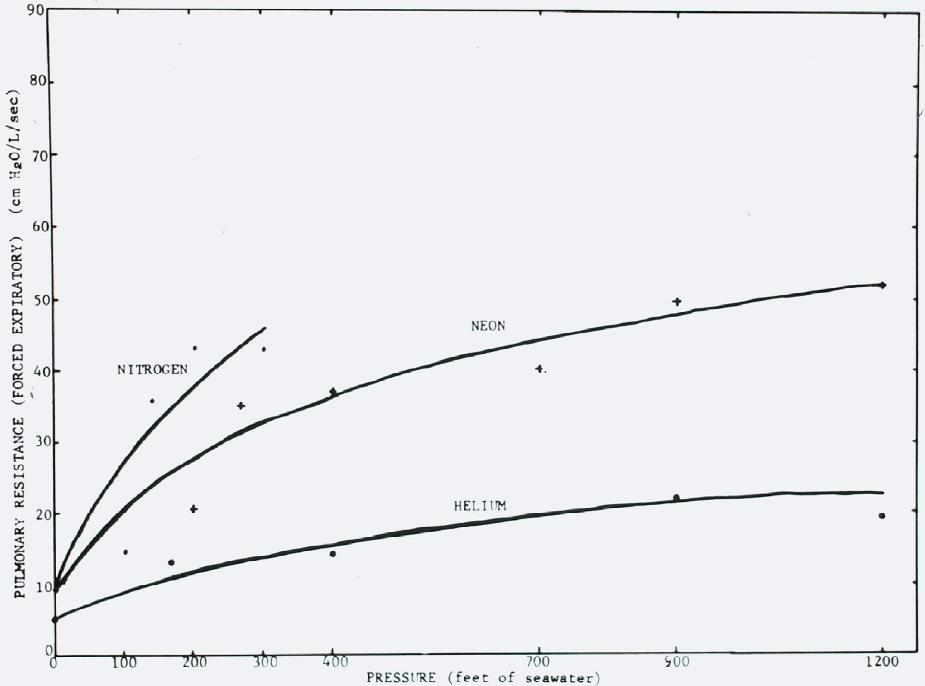




.













And now out to sea!



WELCOME ABOARD "GLOMAR GRAND ISLE LENGTH 400 FEET 65 FEET BEAM 27 FEET DEPTH DISPLACEMENT 11,075 TONS 12 KNOTS SPEED






3 dives to 640 fsw on Ne75 – O2 5%


6 divers total

Captain Claude Harvey on support in the control shack



Readying the ADS IV for a dive





Divers Ready

for the plunge

to 640 fsw

on Crude Neon!

Divers and Crew supporting the Historic Dive!




NOAA's National Undersea Research Program

NOAA OPS


Needed to support

"Scientist in the Sea"










La Chalupa of the coast of Puerto Rico





NOAA OPS II – circa 1972

60 fsw Saturation Pressure


Downward No-Decompression Dives – NOAA OPS II (1972)

Habitat	Bottom			Actual	USN Tables
Depth	Depth	Pressure	∆ Depth	Bottom	Bottom
fsw	fsw	psi	fsw	time	Time
13 10	1300	psi		minutes	minutes
60 (1)	150	67	90	72	30
	150(2)	67	90	72	14
	115	51	55	347	60
	200	89	140	22	10
	200(2)	89	140	22	5

Note 1: 27 psi


Note 2: A second dive after a short habitat rest interval

De-Briefing and what's next ??



And of course, after every dive there must be a party





"Out at Sea"

Hydro-lab



Limitations to NOAA OPS

- Limitations to the bottom (working) time
- Only No-D tables were published
- No adjustment made for repetitive excursions
- Oxygen Limits needed better definition

Thus evolved the "Repex" program And from these early studies evolved practical uses for Diving Technology:

Tech diving

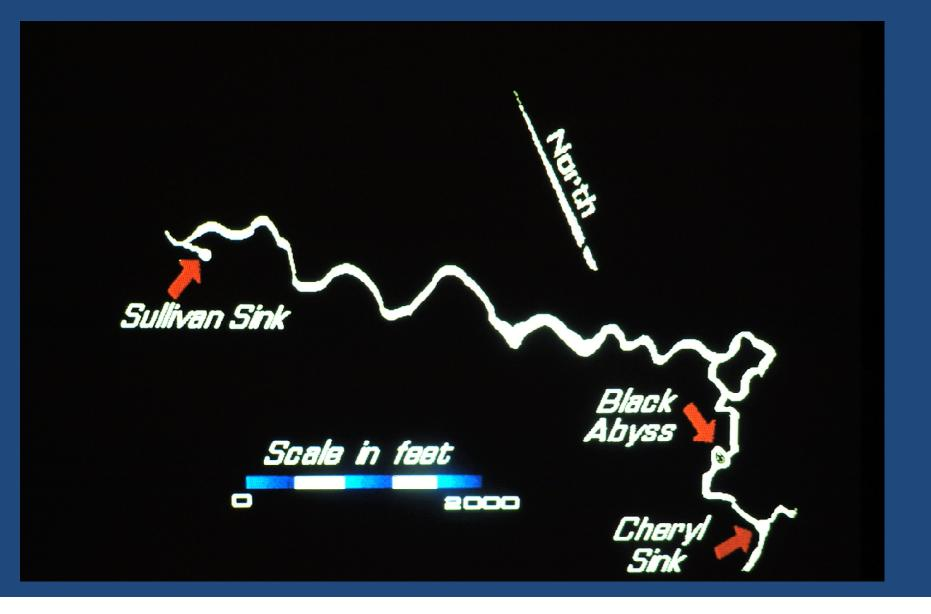
 With Hamilton Research's extensive background in Nitrogen based excursion diving (NOAA OPS I and II) we had requests for variations to "Air only" diving including He-O2 mixtures.

Cave Diving

Wakulla Springs State Park

Wakulla County, Florida

Cave Diving Wakulla Springs State Park, Wakulla County, Florida




Technical Diving

• One definition is:

"diving in which the diver changes the regulator (or the breathing mix)"

- Also, anytime a diver is not free to ascend, either there is an overhead ceiling or a decompression obligation
 - Cave diving was one interest that stimulated these developments











Tech diver



Important effects of OEA

"Oxygen Enriched Air"

- Got away from AIR only
- Has a decompression component, if only to gain more no-stop time
 - That is, use of more O₂ in mix gave more no-stop time
- Highlighted the benefit of oxygen
- And it set the stage for **Technical Diving**
- This ultimately translated to deeper dives using Mixed Gases, including Helium/Nitrogen/Oxygen or "TriMix"

NASA needed help




- The Hubble telescope had a slight Astigmatism"
- It needed repair!
- Up to this point "space walks" or EVA were limited to 2 hours.
- More time was needed to make the repairs; up to 8 hours.

NASA needed help

- EVA training in the neutral buoyancy tank was limited to air only, allowing approximately 2 hours of training.
- More and longer duration "zero-g" simulation training was required.
- Both the astronauts and the support divers need to spend longer durations underwater
- Mike Gerhardt, then with NASA, recommended the NOAA OPS and Technical Diving approaches for training dives.

Hamilton Research was called in!

- Bill Hamilton and colleagues developed procedures to extend the "zero-g" training.
- Exposure and Decompression procedures were developed using OEA.
- Astronauts and support divers now use 46%
 Oxygen in a balance of Nitrogen.
- These procedures are directly applicable to Deep tunneling and the extreme exposure times during shallow tunnels.



NASA's "neutral buoyancy" tank uses OEA mixtures at pressure and during decompression





S109E5733

Other Projects NASA support – "Flying after diving"



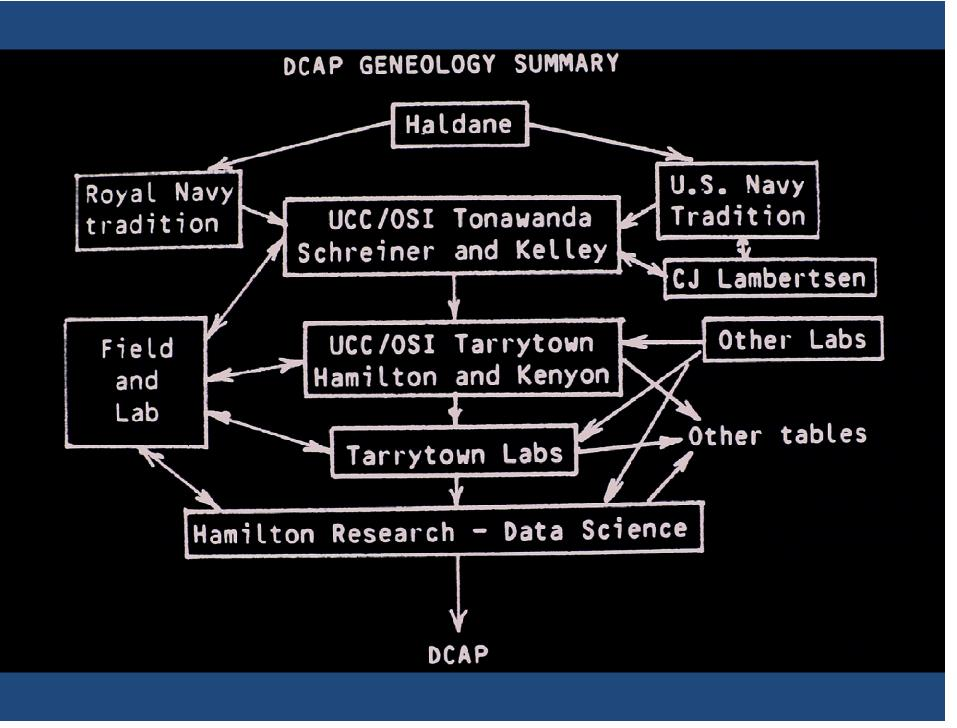
We needed a way to be able to practically solve all the various combinations of Hyperbaric and Hypobaric exposures problems that we and our clients encountered.

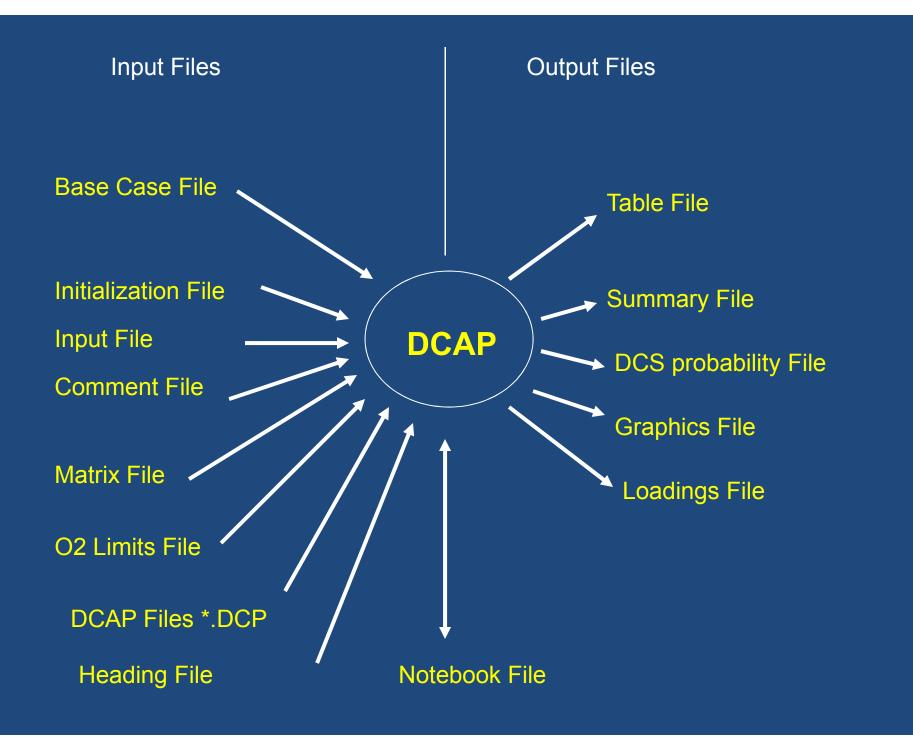
A "Decompression Computation and Analysis" Tool was required



What is DCAP

- A comprehensive Hypobaric/Hyperbaric
 Programming Tool
- Decompression Profile Development
- Profile Analysis
- Decompression Table Publishing
- Used by Engineers, Physiologists, Researchers, Dive Operations Personnel
 - No need to be a programmer





Statement File

- User Defined "Base Case" Statement
- 24 Statements (2004)
- 2 + EXCURSION (modified BOTTOM) added in 2005
- Others can be added with HRL help
- There are 5 classes of Statements
 - Definition e.g. SET, MIX & COMMENT
 - FILE e.g. MATRIX INIT, HEADING, NOTEBOOK, etc.
 - Control e.g. POSITION, DECOMPRESS, ASCEND
 - DCAP specific e.g. BASECASE, END, PROFILE
 - Conditional e.g. IF and IF.ONCE
- Instructs DCAP how to next proceed

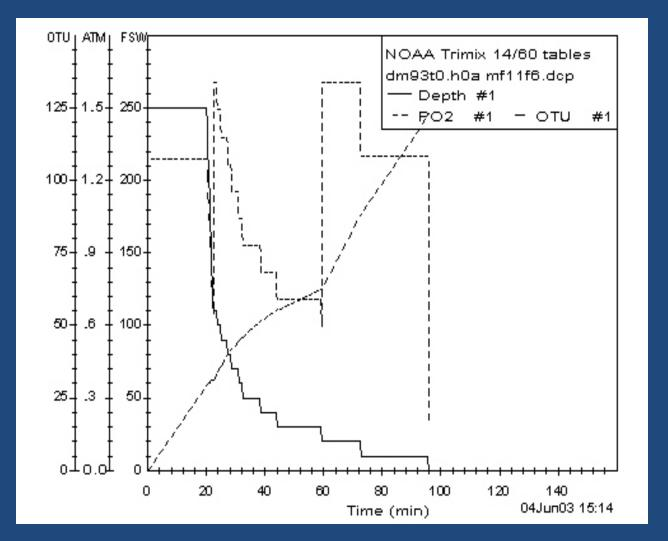
BASE.CASE C PURPOSE	Dair00.h00 This "Base Case" is a simple air profile Air development. Test TON-II algorithm. Air, Basic 170/30 fsw/min table, instant compr, air matrix, factors are: Initial Ascent is 30 fsw/min, Ascent after 1st Stop is 10 fsw/min.
INIT	FILE=If1101.Dcp
SET	TITLE=Air test
	AUTHOR=rwh/djk
	BOTTOM.DEPTH=170
	BOTTOM.TIME=30
	TABLE.FORMAT=1
MODEL	TON-II
	FILE=HUBM00.BUL
	FILE=Nair00.DCP
	FILE=Mf11F6.DCP
	FILE=airmodel
MIX	1=Bagmix
	2=AIR O2=20.9 % N2=100 BALANCE%
COMMENT	
IF.ONCE	CURRENT.DEPTH=0 AND DECOMPRESSING THEN COMMENT=44
	FIRST.STOP THEN RATE=10
PROFILE	
POSITION	
BOTTOM	RATE=0 TRAVEL=0 COMMENT=8
	S DEPTH=0 RATE=30
END	

Air test rwh/djk Dair00.I DEPTH FSW		04Nov3 Mf11F DEC TIME	6.DCF	- HIPO2 ATM	BOTTOM TIME	70 FSW 30 MIN AIR .29 ATM
00 170 60 50 40 30 20	00 30 01 02 03 09 25	00 00 05 08 12 22 48	AIR AIR AIR AIR AIR AIR AIR	1.29	Begin descent on air decompress to first sto ascent rate now 10 fsv	•
10 00	50 00	99 100	AIR AIR	0.27 0.21	Reach surface	

TOTAL TIME = 02:10 HR:MN DECOM TIME = 01:40 HR:MN OTU = 47 VC DROP =-0.3%

Air test rwh/djk Dair00.h03 ====Conden	04Nov30 Mf11F6.DCP sed table, stop a	and to	otal	decc	omp.	N P	DEPT /IIX D2 s, m		А 1.	70 FSW JR 29 ATM
Bottom										Decomp
time										time
min	<	Si	top [Dept	hs				>	min
	90	80	70	60	50	40	30	20	10	
30 35 40 45 50 60 70 80 90 100 120	01 03	06	13	24	26	08 08 14 28 28 28 37 49	66	90 103 125	50 63 75 82 95 117 152 168 197 219 268	100 129 156 179 215 273 345 406 472 541 674

DCAP graphics



DCAP used for tunneling

- MTA "East Side Access" NYC
- Brightwater East Trimix Seattle, WA
 - Future projects
- Exploratory Excursions from Saturation
- The use Crude Neon as replacement for Helium

Hyperbaric Tunneling East Side Access - New York City



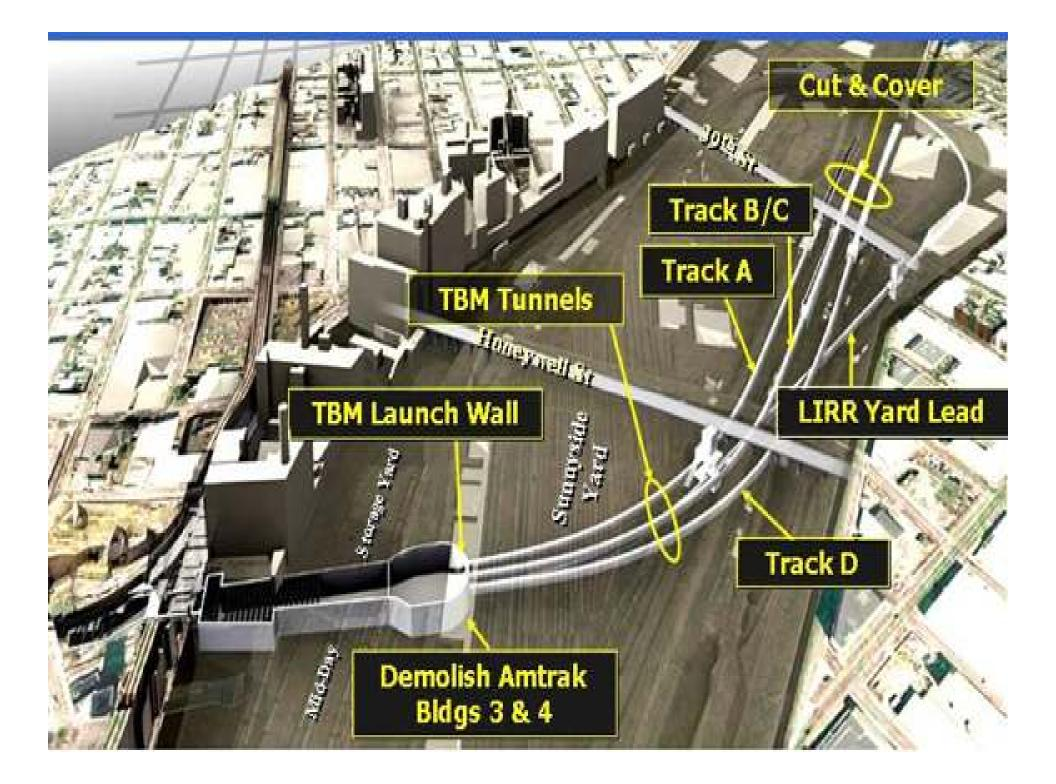
The Project

• Expansion of LIRR service to Grand Central Terminal.

- Largest transportation project in the country.
- 8 billion dollar project.
- Scheduled for completion in August 2019.


Copyright Life Support Technologies Group, 2012 www.LifeSupport-USA.com






MTA – GTF East Side Access

- Totaling 382 interventions managed by Life Support Technologies
- 44 man days, 2 hours, and 14 minutes (time under pressure)
- An average of 2 hours and 46 minutes per intervention; pressures between 18 and 34 psi
- <240 min intervention time
- 3 (normal), occasionally 4 man work crews
- No decompression incidents







"Breaking through"



MTA – GTF East Side Access

- Decompression Rate is -4 psi/minute.
- Breathe Oxygen during decompression starting at the first stop.
- Air breaks (up to 5 min) not included in the decompression stop times.
- Travel not included in stops but is in totals.
- Source Dqoktz.h2c & Mp11f6.psi.

Mp11f6.psi

compartment # and halftimes

 1
 2
 3
 4
 5
 6
 7
 8
 9
 10
 11

 N2
 5
 10
 25
 55
 9
 145
 200
 285
 385
 520
 670

 He
 5
 10
 20
 40
 60
 80
 100
 130
 160
 200
 240

 H2
 5
 10
 20
 45
 70
 110
 150
 205
 270
 360
 455

 Ne
 5
 10
 20
 40
 65
 85
 110
 145
 180
 225
 275

M values

BASE 40.531.122.916.915.515.315.115.115.114.9SLOPE 1.301.051.081.061.041.021.011.001.001.001.00

Sample Table – MTA "East Side Access" 40 psi AIR / O2 decompression

Exposure time	Time to	Decompression stop pressures, psi. Stop Times in minutes										Total deco time	Total time
	1st stop		Breathe Oxygen at all stops										
min	min	20	18	16	14	12	10	8	6	4	2	min	min
30	9.5										8	18	48
45	8.5								5	7	9	31	76
60	7.5						1	6	7	8	13	45	105
75	7.0					2	6	6	7	10	17	58	133
90	6.5				2	5	6	6	9	14	16	68	158
105	6.0			1	5	5	6	7	12	15	18	79	184
120	6.0			4	5	6	6	10	13	14	23	91	211
135	5.5		2	5	5	5	8	12	13	17	25	102	237
150	5.5		4	5	5	6	11	12	13	21	28	115	265
165	5.0	2	4	5	5	9	11	12	15	22	32	127	292
180	5.0	3	4	5	7	10	11	12	18	23	35	138	318
195	5.0	4	5	4	9	11	11	13	20	26	35	148	343
210	5.0	6	4	7	9	11	11	16	20	29	36	159	369

UTI Last 5													
12Jan14												AIR	
Exposure time	Time to 1st stop	-	F Decompression stop pressures, psi. Stop Times in minutes Breathe Oxygen at all stops									Total deco time	atm Total time
min	min	20	18	16	14	12	10	8	6	4	2	min	min
30	8.0											8	38
45	7.0									2	8	18	63
60	6.5								3	7	9	27	87
75	6.0							2	7	8	12	37	112
90	5.5						1	6	7	9	16	47	137
105	5.5						5	6	7	13	16	55	160
120	5.0					2	6	6	10	14	16	62	182
135	5.0					5	6	6	13	14	19	71	206
150	4.5				1	6	6	9	13	14	23	80	230
165	4.5				3	5	6	12	13	16	25	88	253
180	4.5				4	6	8	12	13	19	27	97	277
195	4.5				5	6	11	12	13	21	30	106	301
210	4.0			1	5	8	11	12	15	22	32	114	324

• Decompression Rate 4 psi/minute

- Breathe Oxygen during decompression starting at the first stop
- Air breaks (up to 5 min) not included in the decompression stop times
- Travel not included in stops but is in totals
- Source Dqoktz.h2c & Mp11f6.psi

These decompression tables are the property of **Hamilton Research Ltd**.; they have been formatted and licensed for the exclusive use by Life Support Technologies group and Granett, Trailer & Frontier on the MTA "East Side Access" project. Any copies or distribution beyond this expressed use requires the permission by Hamilton Research, Ltd., 80 Grove St., Tarrytown, NY 10591.

• PSI not FSW

Green indicates oxygen breathing

• Oxygen breathing :25, then :05 Air break.

• Compression rate included in Exposure time

Standard Air with O2 Decompression

37 -----

GTF East Side Access TBM Tables

Extending Air with DCAP

Extensions of GTF MTA tables to cover the range from 40 psi to 72 psi but *Change the Rate of Ascent*

Air with Oxygen Decompression

- Air a working pressures
- Initial decompression rate of -10 psi/min
- Change rate to -5 psi/min at the first stop
- O2 breathing starting at 20 psi
- Change rate of depressurization to -1 psi/min

Air with Oxygen Decompression "extending the MTA GTF tables"

Pressure (psig)	Working time (minutes)	Decompression time (minutes)	Intervention time (minutes)
34	177	63	240
50	136	104	240
72	90	150	240

Tech diving is Decompression Related

- Focused on deeper dives, which has to involve decompression
- Clever and detailed application of decompression techniques
- Oxygen is paramount
 - We have to learn what it does for decompression
 - We have to tolerate its toxicity

Important effects of OEA

- Got away from AIR only
- Has a decompression component, if only to gain more no-stop time
 - That is, use of more O₂ in mix gave more no-stop time
- Highlighted the benefit of oxygen (So we call in Nitrox)
- And it set the stage for **Technical Diving**
- Technical diving changes everything

Optimizing the Air tables with OEA (Oxygen Enriched Air)

- Use Higher percentage Oxygen in Air at pressure
- Use Higher percentage Oxygen during decompression

	Percent Oxygen for Various									
	Partial Pressures (atm)									
Intervention	4.2	4.2								
Pressure psi	1.2	1.3	1.4							
20	51	55	59							
			52							
25	44	48	<							
30	39	43	46							
35	35	38	41							
40	32	35	38 🖉							
45	30	32	34							
50	27	30	32 <							
55	25	27	30							
60	24	26	28							
65	22	24	26 <							
70	21	23	24							
75	20	21	23							
80	19	20	22							
85	18	19	21							

OEA 50, 50% Oxygen, Balance Nitrogen

OEA 38, 38% Oxygen, Balance Nitrogen

OEA 32, 32% Oxygen, Balance Nitrogen

OEA 26, 26% Oxygen, Balance Nitrogen

Open circuit surface supplied

- Simple systems, use of a band mask.
- Easy to use and understand.
- Cover both mouth and nose internally.
- Would allow the diver to communicate (via an internal microphone).
- Gas cost would be higher than with a rebreather system.




Kirby Morgan KMB-8 Band Mask

Diver preparing for an ergometer run in one of the Purisima spheres.


Band Masks are now being used in tunneling, but awkward.

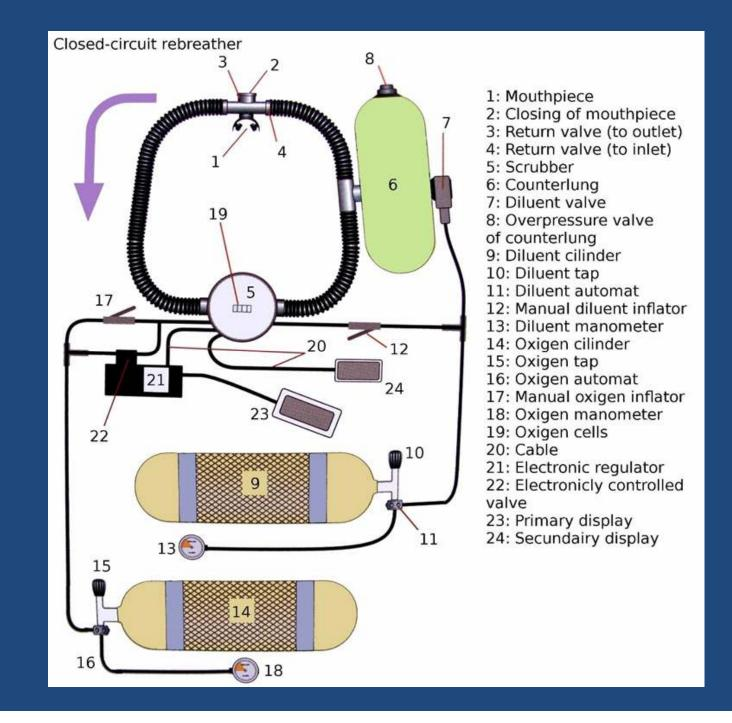
A lighter more flexible band Mask is needed for tunneling!



Use of a Constant PO₂ Rebreather System

Total decompression time is optimized by maintaining a constant PO₂ during decompression







Summary

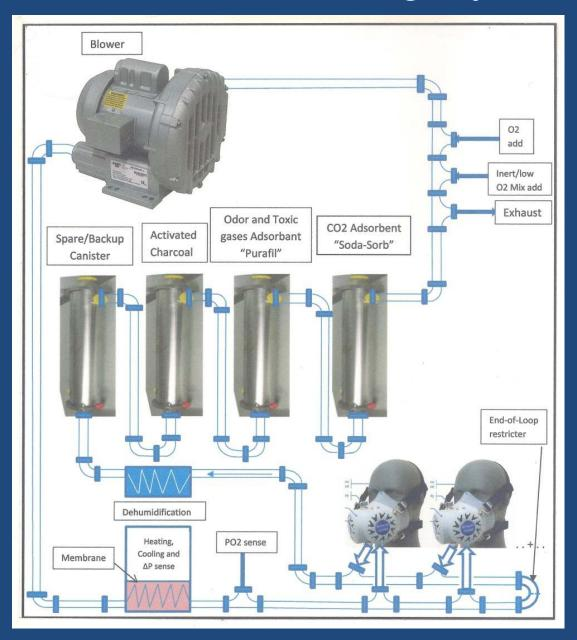
- Closed-Circuit, Mixed-gas
- 6-12 hr duration
- 500 fsw capability
- Real-time DCAP (New version now being made in Sweden)



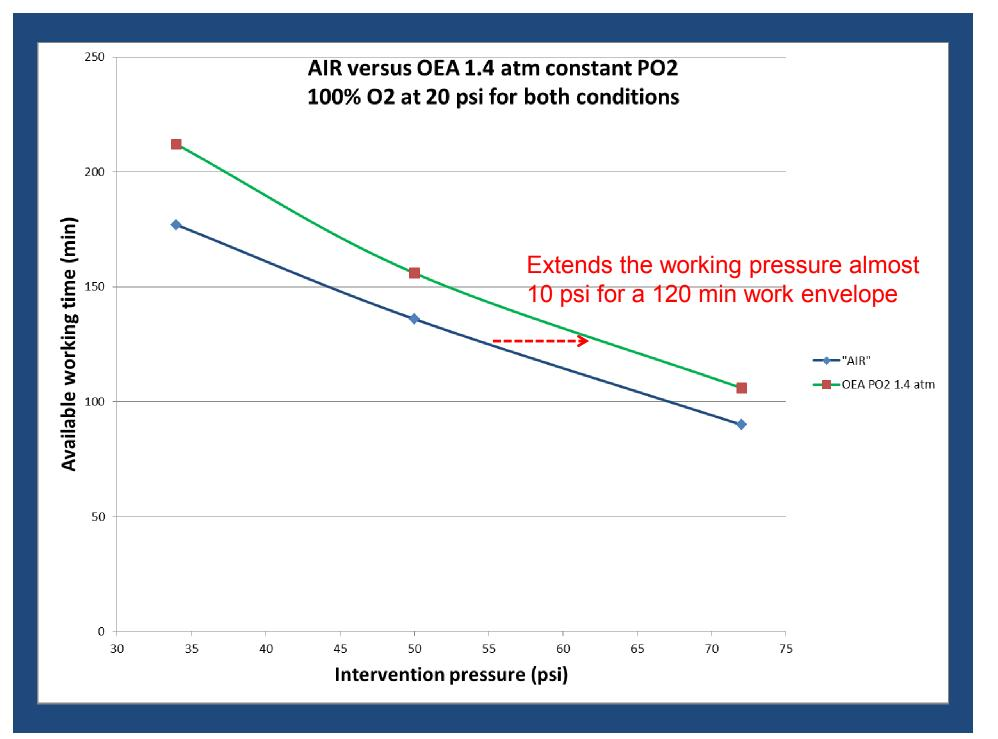
Classical Re-breathers are cumbersome for Tunnel workers

- The back pack of a typical re-breather is too big and bulky for working in the "bubble" near the head.
- A mask would be need to communicate rather than a simple mouthpiece.
- A hybrid operation may be warranted:
 Simple open circuit while at the head
 Closed circuit during decompression

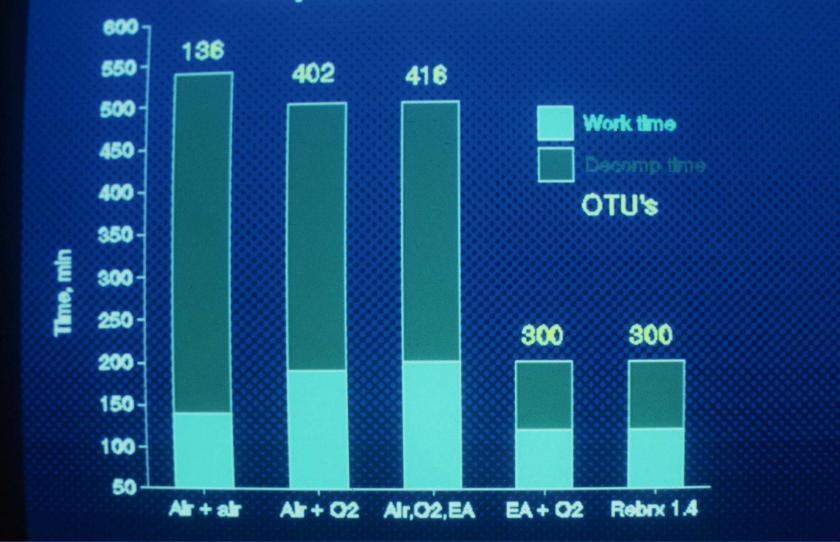
Need a "Recirculating" system



- CO2 removal
- Odor removal
- Other toxic gas removal
- O2 Addition to maintain an optimal PO2 (under sensor and computer system control)
- Counter lung buffer/compliance
- Diluent gas addition when compressing.
- Automatic exhaust when decompressing

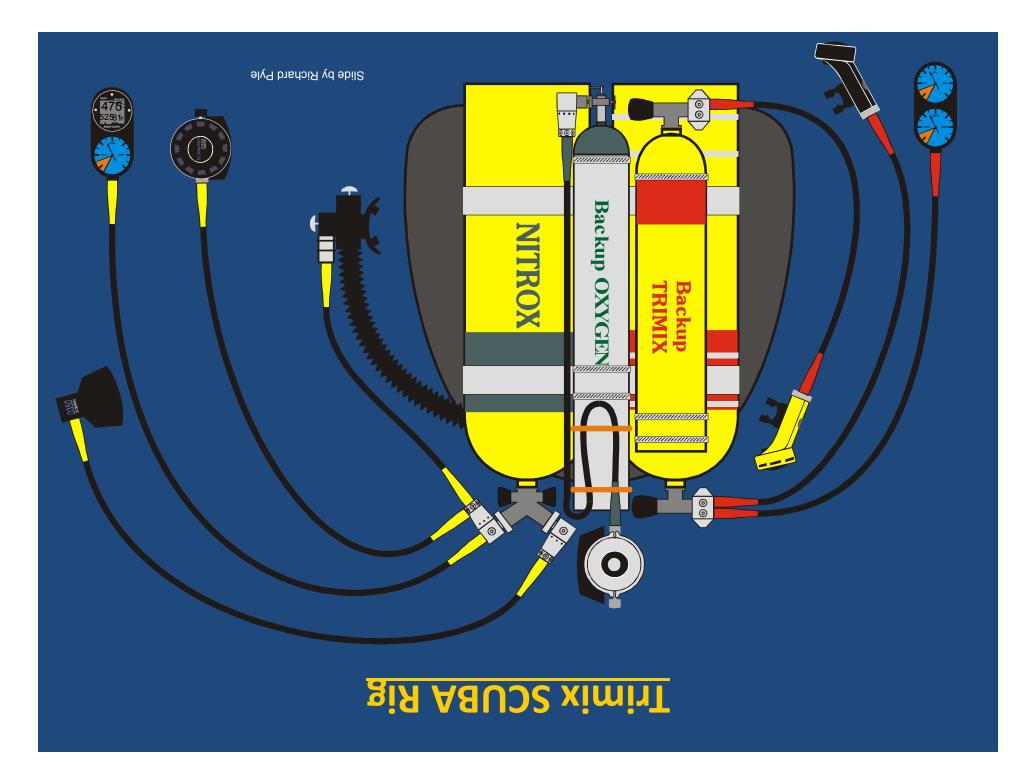


Comparative work times



Divers learned quickly to use Trimix

- Requirement was to avoid narcosis
 Helium is not narcotic
- An early incentive was cost;
 - Helium is expensive; divers mixed their own so cost of mixing was ignored and parial component of air reduced the costs.
 - Cost any type of Mixed Gas done commercially is expensive
- But trimix **seems** to improve decompression (over helium alone)
- Lots of room to control oxygen



Use of Trimix (Heliox) for advanced Tunneling Pressures

Dr. Bill Hamilton developed TriMix procedures for a Seattle Outfall tunneling project.

20% O2, 25% He balance N2 (55%) followed by 36% Oxygen Enriched Air, then 100% Oxygen; 48 to 88 psi.

 17% O2, 30% He balance N2 (53%) followed by 50% Oxygen Enriched Air, then 100% Oxygen; 50 to 116 psi.

NIOSH draft RWH/djk DtriM1.k00		13Mar29		DEPTH 100 psi BOTTOM TIME 60 MIN BOTTOM MIX Trimix
		DEC IME MIX	HIPO2 atm	BOTTOM PO2 1.40 atm Time in minutes COMMENTS
$\begin{array}{ccccccc} 100 & 60.0 \\ 100 & 0.0 \\ 52 & 3.0 \\ 48 & 4.0 \\ 44 & 5.0 \\ 40 & 4.0 \\ 36 & 7.0 \\ 32 & 8.0 \\ 28 & 8.0 \\ 28 & 8.0 \\ 24 & 9.0 \\ 20 & 12.0 \\ 16 & 13.0 \\ 12 & 20.0 \\ 08 & 31.0 \end{array}$	60.0 6 60.0 6 67.8 7 72.8 12 78.8 18 83.8 23 91.8 31 100.8 46 109.8 49 119.8 59 132.8 72 146.8 86 167.8 107 199.8 139	0.0 AIR 0.0 Trimix 0.0 Trimix 7.8 Trimix 2.8 Trimix 3.8 Trimix 3.8 Trimix 1.8 OEA50 0.8 OEA50 9.8 OEA50 9.8 OEA50 2.8 Oxygen 6.8 Oxygen 9.8 Oxygen	1.40 1.40 0.82 0.77 0.72 0.67 1.72 1.59 1.45 1.32 2.36 2.09 1.82 1.54	<pre>BREATHE AIR Breathe Trimix (18% O2, 30 % N2) Ascent rate 10 psi/min Ascent rate 5 psi/min Breathe O2, rate 1 psi/min up to 5 min air break every 30 min</pre>
04 54.0 00 0.0		4.8 Oxygen 5.8 Oxygen	1.27 1.00	Breathe air CHAMBER REACHES SURFACE PRESSURE

DCAP allowed O2 Limits

PO2 Time Limits for Working Levels of Oxygen Partial Pressure

PO2 atm	0.5	1.0	1.4	1.5	1.6	1.7	1.8	1.9	2.0
Time min	1440	600	200	120	30	15	10	3	0

Table 7b PO2 Time Limits for Resting Levels of Oxygen Partial Presure

PO2 atm	0.5	1.0	1.4	1.5	1.62	1.7	1.8	1.9	2.0
Time min	1440	600	360	180	60	30	15	6	0

 Table 7c PO2 Time Limits for In Chamber Levels of Oxygen Partial Pressure

PO2 atm	0.5	1.0	2.0	2.4	2.6	2.83	2.9	3.0	3.1
Time min	1440	600	120	90	90	90	20	5	0

Surface decompression

- Instead of decompressing in the water to the surface, the diver holds at a depth that is:
 - Not influenced by wave action
 - Suitable for decanting to surface for up to 5 min.
 Typically 40 fsw.
- The diver goes from 40 fsw to surface, gets out of his gear, enters a deck decompression chamber, and recompresses back to 40 fsw.
- The duration of the decompression is done at 40 fsw while on Oxygen within the DDC

Mobile Re-compression is required



Repex

- Diver/Worker is compressed to a "Habitat"
- Excursions to/from the working pressure involve no decompression or 1 stop decomp. decompression back to the "Habitat".
- Multiple excursions are allowed/determined.
- Divers/Workers continue to work from the Saturation "habitat" pressure usually at shallow depth/pressure.
- Final Decompression is done from the shallow habitat pressure.

Maximum excursion time allowed at pressure from 20 psi saturation

Habitat Pressure psi	Condition	Excursion Pressure psi	Δ pressure psi	Allowed Work time Minutes (2)	USN Tables Work Time minutes (3)	USN Tables Decomp time minutes(1)
20	No-D	50	26	480	180	110 fsw/ 298
u	No-D	60	36	134	120	130 fsw/ 255
u	1 stop for 6 min.	60	36	180	180	130 fsw/ 417
"	No-D	70	46	52	50	150 fsw/ 87
u	1 stop for 9 min.	70	46	90	90	150 fsw/ 239
u	1 stop for 18 min.	70	46	120	120	150 fsw/ 355
u	1 stop for 38 min.	70	46	187	180	150 fsw/ 537
u	No-D	80	56	20	20	180 fsw/ 26
u	1 stop for 9 min.	80	56	60	60	180 fsw/ 205
"	1 stop for 22 min.	80	56	82	70	180 fsw/ 253

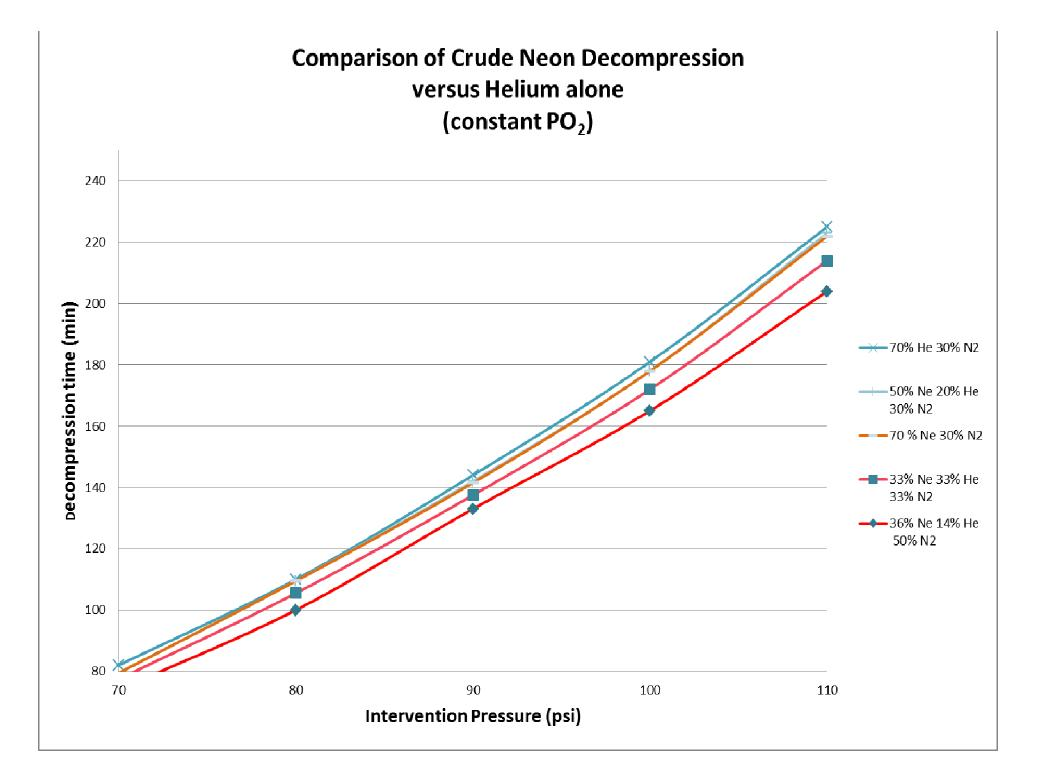
Note 1: Assuming that the worker is decompressing back to 1 atm (0 psi) pressure

Note 2: PO2 1.4 atm at pressure and during decompression

Note 3: Closest Table (fsw/minutes) - USN Diving Manual Table 9-9

Mixed Gases other than Helium

- Hydrogen
- Neon
- Crude Neon



Specialize Workers and training

- Deeper Tunnels will require longer decompression times.
- Union and some governmental restrictions will limit the time for the classical "compressed air worker".
- An "A-team" is needed by tunneling contractors that understand the technology and continuously train for the specific task.

In Summary!

- Deep tunnels will require Different techniques
- Tunneling can benefit from other technologies
- The use of more Oxygen will help
 - PO2 of from 1.2 to 1.4 at pressure
 - Higher partial pressures during decompression with OEA "Oxygen Enriched Air"
- The addition of Nitrogen in Deep tunneling
- Specialized equipment, personnel and training


Tunneling

Shallow

- Air only at pressure
 - 21% Oxygen percentage
 - No masks
- Air Decompression and Oxygen by mask
- Compressed air workers
 - "Sand Hogs" Union
 - "Divers" >240 min.

Deep

- TriMix and "QuadMix"
 - 1.4 PO2 atm
 - Light weight Open circuit
- OEA and Oxygen
 - PO2 from 1.2 to 1.4 atm
 - Recirculating systems
- Specialized crews
 - A-team selected for job
 - Trained in the use of
 Mixed Gases and special
 equipment.



Thanks Bill!



Dave Kenyon Principal Engineer

Hamilton Research, Ltd.

Thank You!

